# An ecosystem-scale litter and microplastic monitoring plan under the Arctic Monitoring and Assessment Programme (AMAP)

Jennifer Provencher<sup>1\*</sup>, Tanja Kögel <sup>2,3</sup>, Amy Lusher <sup>3,4</sup>, Katrin Vorkamp<sup>5</sup>, Alessio Gomiero <sup>6</sup>, Ilka Peeken <sup>7</sup>,
 Maria Granberg<sup>8</sup>, Sjúrður Hammer <sup>9</sup>, Julia Baak<sup>10</sup>, Jan Rene Larsen<sup>11</sup>, Eivind Farmen<sup>12</sup>

### 6 Affiliations

5

- 7 1 Environment and Climate Change Canada, Ottawa, Canada
- 8 2 Department of Biological Science, University of Bergen, Norway
- 9 3 Institute of Marine Research (IMR), Bergen, Norway
- 10 4 Norwegian Institute for Water Research (NIVA), Oslo, Norway
- 11 5 Department of Environmental Science, Aarhus University, Roskilde, Denmark
- 12 6 Norwegian Research Centre (NORCE), Stavanger, Norway
- 13 7 Alfred-Wegener-Institut Helmholtz-Zentrum für Polar- und Meeresforschung, Germany
- 8 IVL Swedish Environmental Research Institute, Kristineberg Marine Research Station, Fiskebäckskil,Sweden
- 16 9 Faroese Environment Agency, Argir, Faroe Islands
- 17 10 Department of Natural Resource Sciences, McGill University, Sainte Anne-de-Bellevue, Quebec,18 Canada
- 19 11 AMAP Secretariat, Copenhagen, Denmark
- 20 12 Norwegian Environment Agency, Oslo, Norway
- 22 \* Corresponding author Jennifer.Provencher@ec.gc.ca

## 24

21

### 25 Abstract

26 Lack of knowledge on levels and trends of litter and microplastic in the Arctic, is limiting our 27 understanding of the sources, transport, fate and effects is hampering global activities aimed at 28 reducing litter and microplastic in the environment. To obtain a holistic view to managing litter and 29 microplastics in the Arctic, we considered the current state of knowledge and methods for litter and 30 microplastics monitoring in eleven environmental compartments representing the marine, freshwater, 31 terrestrial and atmospheric environments. Based on available harmonized methods, and existing data in 32 the Arctic, we recommend prioritization of implementing litter and microplastics monitoring in the 33 Arctic in four Priority 1 compartments - water, aquatic sediments, shorelines and seabirds. One or 34 several of these compartments should be monitored to provide benchmark data for litter and microplastics in the Arctic and, in the future, data on spatial and temporal trends. For the other 35 36 environmental compartments, methods should be refined for future sources and surveillance 37 monitoring, as well as monitoring of effects. Implementation of the monitoring activities should include 38 community-based local components where possible. While organized as national and regional programs, 39 monitoring of litter and microplastics in the Arctic should be coordinated, with a view to future pan-40 Arctic assessments.

### 41 Keywords

42 Arctic, debris, spatial and temporal trends, baseline, monitoring

# of record Arctic Science Downloaded from cdnsciencepub.com by ALFRED-WEGENER-INSTITUT on 07/06/22 personal use only. This Just-IN manuscript is the accepted manuscript prior to copy editing and page composition. It may differ from the final official version

For

### 43 Introduction

Plastic pollution has been increasing globally over the last several decades (Rochman and Hoellein 44 2020), including in the Arctic (PAME 2019). The Fairbanks Declaration of the Arctic Council Ministerial 45 46 noted "(...) with concern the increasing accumulation of marine debris in the environment, its effects on the environment and its impact on Arctic communities." (ArcticCouncil 2017). The issue of plastic 47 48 pollution in the Arctic was also raised in the Arctic Monitoring and Assessment Programme's (AMAP) recent assessment of Chemicals of Emerging Arctic Concern (AMAP 2017), and subsequently examined 49 in the Desktop Study on Marine Litter, including Microplastics in the Arctic (PAME 2019) by the 50 Protection of the Arctic Marine Environment (PAME) working group. These reports called for more work 51 to address the transport, pathways, fate, and effects of plastic litter, and in particular to address 52 53 microplastics in the Arctic marine environment. Although plastic pollution has become an issue of 54 growing concern, leading to many local, regional, and international initiatives aiming to better understand and address it, limited information exists on the extent and development of plastic pollution 55 in the Arctic (Halsband and Herzke 2019; Baak et al. 2020; Tirelli et al. 2020; Collard and Ask 2021). 56

Arctic ecosystems are currently undergoing rapid changes and experiencing multiple environmental 57 stressors (Dietz et al. 2019; Jorgensen et al. 2019; Orr et al. 2020). For example, warming of the Arctic 58 59 has led to a tremendous loss of multi-year sea ice affecting habitats and foraging of species across 60 trophic levels (Frainer et al. 2017; Frainer et al. 2021). Ocean acidification as a consequence of increased carbon dioxide in the ocean is also a concern for Arctic ecosystems (AMAP 2018). Additionally, the 61 62 introduction of invasive species may affect Arctic ecosystems (Goldsmit et al. 2018). Many of the species in the region are of high cultural and nutritional importance for Indigenous and local communities, thus 63 impacts on local ecosystems can have direct consequences for the well-being of Arctic residents 64 (Underwood and Bertazzon 2020). Therefore, it is important to develop an understanding of the extent 65 of plastic pollution as an additional stressor in Arctic ecosystems to broaden our understanding of 66 67 cumulative effects in the region, to generate a stable basis for decision-making and to support regional 68 action plans.

Monitoring the Arctic environment for the presence of litter and microplastics is necessary to understand and rank the extent and types of sources, transportation patterns, as well as the effects this group of pollutants may have on the ecosystems and organisms of this region. This knowledge can guide and provide information for decision-makers in planning and enforcing mitigation efforts (Levin et al. 2013). In the long run, monitoring data will be useful when evaluating the effectiveness of such

© The Author(s) or their Institution(s)

74 mitigation actions. It has been demonstrated that litter and microplastics in the Arctic come from both 75 local sources, and from outside the Arctic, via long-range transport (Bergmann et al. 2019; Halsband and 76 Herzke 2019; Andrade et al. 2021). Therefore, it is important to align Arctic monitoring with global 77 efforts, which will facilitate regional and global comparisons as well as coordinated actions (Bank et al. 78 2021). Building a monitoring plan at the ecosystem level, eventually including all major environmental 79 compartments in the Arctic, i.e. marine, freshwater, terrestrial and atmospheric compartments, allows 80 for a holistic approach discovering system interrelations and a better understanding of the fate and effects of plastic pollution (Bank and Hansson 2019). 81

82 For this reason, the ecosystem-scale Arctic monitoring plan should consider the existing regional and global monitoring programs and their protocols, including, but not limited to, the Marine Strategy 83 84 Framework Directive (MSFD) of the European Union (EU), the Regional Sea Conventions (e.g., Oslo-Paris 85 Commission for the Protection of the North-East Atlantic (OSPAR), and the Baltic Marine Environment 86 Protection Commission; HELCOM). It is also important to consider programs across the polar regions, and thus monitoring in Antarctic waters (e.g. efforts under the Scientific Committee on Antarctic 87 Research's (SCAR) Plastic Advisory Group). For many of the regional strategies and programs in the 88 89 northern hemisphere, the Arctic is the common element between them, making monitoring in the Arctic critical to ensuring harmonization between regions and supporting harmonization in global efforts. 90 Monitoring plastic pollution in order to reduce its effects in the environment also supports contributions 91 92 to global regulation and effectiveness evaluation efforts (e.g. the United Nations Environmental 93 Assembly (UNEA) and the Joint Group of Experts on the Scientific Aspects of Marine Environmental 94 Protection (GESAMP)), and the UN Sustainable Development Goal indicator 14.1.1b on plastic debris 95 density.

96 Comprehensive monitoring of contaminants in biotic and abiotic environmental media is well 97 established in the Arctic, and has been in place for several decades (AMAP 2017; Dietz et al. 2019; Rigét et al. 2019). These efforts are organized and implemented via national monitoring programs 98 99 coordinated under the auspices of AMAP. AMAP provides a network for pan-Arctic cooperation, dialogue, and a platform for circumpolar assessments of levels and trends of pan-Arctic issues (e.g. 100 101 climate change, ocean acidification, contaminants), which form the basis for policy recommendations to 102 the Arctic Council (AMAP 2017; AMAP 2018). Thus, there is an opportunity to build on this previous 103 work, and the established cooperative relationships, to develop a comprehensive, pan-Arctic litter and 104 microplastics monitoring plan (AMAP 2021b).

5			
	105	The ma	ain purpose of this manuscript is to propose a holistic monitoring plan for litter and microplastics
	106	in the <i>i</i>	Arctic developed by AMAP's Litter and Microplastic Expert Group that will contribute to global
	107	efforts	in tracking plastic pollution in the environment (AMAP 2021b). It presents a framework of key
	108	elemer	nts and considerations for a coordinated monitoring of litter and microplastics in the Arctic. It
	109	include	es recommendations on environmental matrices and indicators, locations as well as times and
	110	freque	ncy of sampling. The specific objectives are to:
	111	١.	promote a harmonized approach for baseline mapping across a wide range of environmental
	112		compartments in the Arctic that will enable a robust assessment of litter and microplastic
5 6	113		pollution in the Arctic;
	114	١١.	initiate monitoring programs for robust assessments of spatial and temporal trends;
	115	III.	provide guidance to Arctic States, Permanent Participants (Indigenous peoples' organisations),
	116		and the Arctic Council Observers for national monitoring initiatives, community-based
) D	117		programs, and other mechanisms in the context of a pan-Arctic program;
5 2 2	118	IV.	act as a catalyst for future work in the field of litter and microplastic pollution in the Arctic; and
n n	119	V.	enhance the ability of the Arctic Council to assess the state of the Arctic region with respect to

plastic pollution and to contribute with Arctic regional data and information for future assessments on a broader international scale to the Arctic Council.

### 122 Definitions of litter and microplastics

The definitions of litter and microplastics have varied over time and continue to be refined and revised
as work proceeds. For discussion within this manuscript, the terms *litter and microplastics* are used as
follows:

Litter is used to describe any object that is persistent, manufactured or processed solid material abandoned, lost or discarded in the environment. This may include plastic, machined wood, textiles, metal, glass, ceramics, rubber, and other persistent man-made materials. These products often are worn down over time, but do not entirely biodegrade for a long time, and are therefore persistent in the environment. This is consistent with the US National Oceanic and Atmosphere Administration's (NOAA) definition of marine debris, OSPAR's marine litter definition, and is also used by PAME.

Microplastics include synthetic polymers, such as polyethylene (PE) and polystyrene (PS) including
 co-polymers and elastomers, as well as application-wise comparable anthropogenic particles that
 cannot in all contexts be strictly defined as plastics, such as semi-synthetics, co-polymers, acrylic
 paints, rubber, silicones, and tire abrasion rubber-blend particles. Thus, microplastics can be

120 121

126

127

128

129

130

136 harmonized with microlitter for methods and reporting purposes because the methods targeting 137 microplastics yield results on a wide range of anthropogenic particles and cannot always be assigned 138 to an unambiguous identification. This is consistent with the definitions of the EU MSFD (Directive 139 2008/56/EC).

For Particle size, the use of the term "litter and microplastics" is specifically designed to encompass 140 • 141 all the size classes found in the environment. This is consistent with the EU MSFD by defining 142 microlitter particles as < 5 mm, without a lower size limit definition in the Commission Decision 143 2017/848/EU. In the practical work with microplastic analysis, operationally defined size classes 144 above and below 1 mm are often used (Table 1). By this definition, nanoplastics would be a subgroup of microplastics. Recently, a specific definition has been put forward for nanoplastics, 145 146 defining a material with an external dimension in the nanoscale (0.001-0.1 µm) or having internal or 147 surface structure in the nanoscale (European Commission 2022). In this article, nanoplastics are 148 conceptually encompassed by microplastics, but, given the technical challenges in their 149 determination, not currently considered for environmental monitoring in the Arctic.

### Types of monitoring 151

There are several different types of monitoring, which can complement one another in the sense that 152 the same observation and sampling strategy can be applied for different purposes. It is important to 153 154 recognize that monitoring activities can be led and implemented by a variety of partners including researchers and community groups (i.e. northern and Indigenous communities). 155

156 Baseline mapping: Monitoring actions to establish the benchmark levels for specific areas at a given 157 time, which can be a starting point for studying spatial and temporal trends. Although the true 158 environmental background level of litter and microplastics in the environment is zero, the term 159 benchmark level is used to describe the most historic state of litter and microplastics in the 160 environment.

Trend monitoring: Monitoring actions designed to detect changes across temporal and/or spatial 162 scales.

163 Source and surveillance monitoring: Monitoring actions to monitor potential point sources or 164 specific pressures, including monitoring for determining local sources (e.g., melting sea ice, rivers, 165 dumping sites, wastewater outlets etc.), or the transportation of litter and microplastics into the 166 Arctic via long-range transport (e.g. by air, ocean currents, transport by biota).

150

Page 7 of 32

171

172

Compliance monitoring: Monitoring of environmental parameters to ensure that regulatory
 requirements/standards are being met.

Effect monitoring: Monitoring of environmental parameters that are sentinels for effects caused by
 plastic pollution and related contaminants that affect biota.

• **Risk based monitoring**: Monitoring actions aim to assess the status of contamination levels critical for certain species, populations, human health, or food safety.

173 This monitoring plan focuses on baseline mapping, trend monitoring and source and surveillance 174 monitoring for litter and microplastics. Other types of monitoring are discussed in other articles within this special issue. For example, potential future effect monitoring is discussed for fish (Kögel et al. In 175 revision) and birds and mammals (Lusher et al. In revision). Additionally, source and surveillance 176 177 monitoring is discussed more specifically in the articles focusing on shorelines (Strand and Murphy In 178 review), water and sediments (Martin et al. In review) and terrestrial soils (Vermaire et al. In review). 179 General considerations on challenges, opportunities and strategies for future monitoring efforts are 180 discussed by Provencher et al. (Provencher et al. In reivew), also found in this special issue.

There are a range of other considerations when selecting monitoring tools for a large region such as the 181 182 pan-Arctic. This includes how susceptible and vulnerable compartments are to accumulating plastic 183 pollution, as well as how sensitive measures of compartments are to changes in environmental levels. 184 For biota there are additional considerations for how lethal sampling may affect population levels and 185 species management, and how protected species may or may not be used as bioindicators for pollution 186 monitoring (discussed more in Lusher et al. In revision). Accessibility is an important question in the Arctic as it is a diverse landscape, and must factor into any pan-Arctic monitoring discussion to ensure 187 188 that monitoring recommendations can be carried out across a large portion of the target area. Many 189 monitoring efforts also target hotspots of contamination or change in order to evaluate potential fate 190 and effects questions.

At the beginning of any monitoring endeavour, it is important to establish a benchmark level at selected sites that can be monitored regularly. The results of subsequent surveys can be compared with the benchmark levels to see whether there has been a change in quantities, perhaps as the result of policy interventions, or because of an event (e.g., storm event or large-scale spill of litter or plastics). Over time, this can result in systematic trend monitoring. Due to the inherent variability in the abundance of litter and microplastics in all environmental compartments, high numbers of replicates and several years of sampling or observations may be required to detect a temporal trend with sufficient statistical power.

© The Author(s) or their Institution(s)

198 The inherent variability – and resulting statistical power – must be considered in the sampling strategy, 199 regarding sampling volumes and frequencies. Improving the knowledge of such variability is an area of 200 ongoing research. Therefore, in the absence of consolidated knowledge on variability, annual (i.e. 201 seabirds) or seasonal (i.e. sediments, water, and shorelines) monitoring is recommended for the **Priority** 202 1 compartments (described below) across the pan-Arctic, whereas the frequency of monitoring in other 203 compartments could be more flexible, depending on the questions to be addressed. As with all 204 monitoring efforts, variability and the statistical power of the time series to detect significant changes 205 should be continually assessed and monitoring intervals adapted.

### 206 Recommendations for baseline mapping and time trend monitoring

In order to develop a holistic ecosystem approach for the Pan-Arctic monitoring plan, several 207 208 environmental matrices were assessed with regard to their suitability for baseline mapping, trend 209 monitoring and source and surveillance monitoring of litter and microplastics. This was based both on 210 aspects of science and feasibility. The following eleven environmental indicators were considered for the 211 monitoring plan (AMAP 2021b), representing the aquatic, terrestrial and atmospheric compartments: 212 Shorelines, water, aquatic sediments, terrestrial soils, atmospheric deposition, snow/ice, seabed, invertebrates, fish, seabirds and marine mammals (Table 1; Fig 1). We recognize that there are other 213 214 relevant environmental compartments in the Arctic (e.g. deep sea corals, terrestrial invertebrates) and future work is needed to understand how litter and microplastics may accumulate in and affect these 215 216 compartments as well. The eleven compartments examined are complementary regarding the main size 217 classes of litter and microplastics in the environment (Table 1), and thus represent a suite of 218 compartments that can be used to track plastic pollution over a spectrum of particle sizes. The reason 219 for the 1 mm cut-off in Table 1 relates to a combination of the status of method development, feasibility 220 and physiological features, which are explained in more detail in the other publications in this issue 221 (Primpke et al. In review).

Table 1. Size classes of plastic particles that are typically, although not exclusively, reported in the eleven
 Arctic environmental compartments assessed in the development of the monitoring plan. We use 1 mm
 as cut-off value here based on common approaches.

Environmental compartment	Particles > 1 mm	Particles < 1 mm
Atmospheric deposition		Х
Snow/ice		Х

Water (freshwater and marine)	Х	X
Aquatic sediments	Х	Х
Terrestrial soil	Х	X
Shorelines	Х	
Seabed	Х	
Invertebrates		X
Fish	Х	Х
Seabirds	Х	
Mammals	Х	X

In order to be considered a *Priority 1 recommended monitoring compartment*, the following criteria
 needed to be met, which are critical for widespread and immediate implementation:

- 1) litter and/or microplastics are known to be present in these compartments;
- 229 2) standardized or harmonized protocols have been developed and implemented in several regions
   230 (e.g., seabirds within OSPAR, shorelines within OSPAR and NOAA);
- 231 3) data are currently available in several Arctic regions;
- 4) future sampling can be carried out in collaboration with existing programs (Fig 2);
- sampling (i.e., collection method or species) can be implemented across most of the Arctic without
   additional need for infrastructure or technology development (Fig 2); and
- approaches can be aligned with litter and microplastic monitoring outside the Arctic, ensuring that
  Arctic data can be used in future broader international or global assessments.

### 237 Priority 1 monitoring compartment recommendations for the Pan-Arctic region

238 Using the criteria outlined above we identified Priority 1 compartment recommendations as those 239 where monitoring should be implemented, when possible and where relevant, immediately, across all 240 regions in the pan-Arctic. The Priority 1 recommendations include monitoring indicators of water 241 (freshwater and marine), sediments (freshwater and marine), shorelines, and seabirds (Table 2). 242 Specifically, these recommendations include measuring microplastics in surface water using nets or 243 pumps in inshore waters and pumps in offshore waters, microplastics in sediments (including freshwater 244 inputs, estuaries, and marine zones), litter surveys on shorelines, and plastic ingestion in northern 245 fulmars (Table 2).

For

246 In addition to the criteria outlined above for the selection of Priority 1 monitoring, it should be noted 247 that the combination of water, sediments, shoreline, and seabird monitoring covers a range of size 248 classes of litter and microplastics (Table 1). Sampling from sediment and water samples commonly 249 produces data for size classes varying between 100  $\mu$ m (but some as low as 10  $\mu$ m) and 1 mm and 250 above, typically defined by the selected methodology, i.e., mesh and filter sizes (Martin et al. In review). 251 Thus, water sampling often uses nets of 300 µm mesh size. Seabirds, specifically those that feed in the 252 open ocean, can be used to study litter particles between 1 and 25 mm (Baak et al. 2020). Shoreline 253 surveys focus mostly on litter, and largely on pieces greater than 25 mm (Strand and Murphy In review). 254 Thus, combining these compartments yields information on an overlapping and wide range of litter and 255 microplastics (Table 1).

This combination of Priority 1 compartments allows for a flexibility in approaches for regional 256 implementation in different parts of the Arctic that will still result in data that can be compared at the 257 258 pan-Arctic level. Different Priority 1 compartments may be targeted based on locally or nationally different priorities, including the monitoring of different size classes of litter and microplastic, or of 259 260 specific matrices or species. For example, if larger size classes of plastic (> 1 mm) are the main interest in 261 a specific setting, then shoreline surveys and seabirds (i.e., northern fulmars) should be prioritized for 262 monitoring efforts. If smaller size classes of plastic pollution (< 1 mm) are of concern, water and sediment sampling should be prioritized over the other compartments. 263

264 We also recommend that monitoring programmes consider a joint water and sediment approach, where 265 possible. The rationale for this recommendation is that water and sediment sampling can often be 266 carried out in the same sampling campaign and provide complementary, but not redundant, information 267 on the status and trends of plastic contamination - including potential exposure of organisms inhabiting 268 different ecological niches, from the pelagic to the benthic habitats. Furthermore, water and sediment 269 sampling provide different spatial and temporal perspectives on plastic pollution. Sediments provide a 270 more integrated signal of plastic contamination and are considered a major sink. In contrast, water 271 samples will reflect more rapid fluctuations, for example caused by increased ship traffic, storm events, 272 ice cover or wastewater treatment alterations. Water currents can also carry buoyant particles long 273 distances and therefore may not be reflective of local pollution sources. This is discussed further in 274 Martin et al. (In review) in this special issue.

Table 2. Summary of the Priority 1 compartment recommendations for monitoring of litter andmicroplastics in the Arctic.

Environmental	Monitoring details			
compartment				
Shorelines	Shoreline surveys focus on litter and can be performed by a variety of groups,			
(Strand and Murphy	provided that a harmonized approach and standardized reporting methods are			
In review)	used. Given that some of the most abundant litter items in several Arctic			
	regions are abandoned, lost, and discarded fishing gear (ALDFG), implementing			
	widespread shoreline monitoring for litter will improve the assessment of the			
	current extent of pollution, identify hotspots, and inform mitigation actions			
	with regard to ALDFG in particular. Surveys should be carried out at least once			
	during the ice-free seasons, and along a variety of shoreline types in order to			
	understand how litter may be distributed along coastlines. OSPAR and NOAA			
	have ongoing shoreline litter monitoring programs with existing protocols, and			
	comparability of the data produced by these programs should be ensured.			
Water (surface)	Water sampling can be performed using harmonized methods and standard			
(Martin et al. In	reporting, via existing monitoring programs. Water sampling can include litter			
review)	and microplastics by implementing different methodologies. Water samples in			
	inshore regions can be carried out using nets or pumps with 300 $\mu m$ mesh size,			
	typically from 1-7 m below the surface. When pumping, the use of sequential			
	filters with decreasing mesh sizes, e.g. 1 mm, 300 $\mu m$ , 100 $\mu m$ , 20 $\mu m$ is useful.			
	Lower size classes can provide additional data and should be assessed when			
	possible. Sample volumes will depend on local sampling conditions. Sampling			
	in rivers and estuarine ecosystems, particularly in regions of sewage outlets			
	should be included for source monitoring, i.e., establishing baseline levels of			
	litter and microplastics across the Arctic entering via riverine and more			
	localized inputs (e.g. sewage output). Frequency of sampling could be seasonal			
	or annual but needs to be considered in the context of local water movement			
	patterns.			
Aquatic Sediments	Sampling of aquatic and shoreline sediments primarily focuses on			
(Martin et al. In	microplastics. A variety of plastics including different types of polymers,			
review)	shapes and sizes of microplastics can be found in sediment samples, from			
	beaches to the sublittoral zone. Sampling across sediment types can provide			
	information on the movements and sinks of microplastics in aquatic systems. It			

	also allows for the detection of particles with changed density or settling
	properties resulting from biofouling. Microplastics in sediments should be
	monitored and reported in size categories 300 $\mu m$ – 1 mm and 1–5 mm. Lower
	size classes can provide additional information and should be assessed when
	possible. Sediment monitoring near rivers and estuarine ecosystems and
	sewage/wastewater outlets can improve the understanding of historic and
	current sources and levels of deposition. Sediment sampling on shorelines in
	conjunction with shoreline litter monitoring can also address questions about
	the source and fate of plastic pollution in coastal ecosystems.
Seabirds	Several species of seabirds have been assessed for ingestion of litter > 1 mm,
(Lusher et al. In	as well as for entanglement over several decades. Nest incorporation data can
revision)	provide information on larger particles and litter. Data show that microplastics
	accumulated in seabird stomachs can vary in size depending on the feeding
	mode of the specific species, season, as well as other biological factors,
	therefore species ecology is important for interpreting results. Northern
	fulmars should be focused on as a primary species through harvested birds,
	bycatch specimens, or beached birds. Fulmars are recognized as a bioindicator
	of plastic pollution in e.g. OSPAR because fulmars directly ingest plastic at the
	surface of the water and accumulate plastics in their stomachs. Future work
	could be extended to other species across the Arctic, and to smaller particles
	as well, based on proper procedures. Although the use of seabirds as samplers
	of litter and microplastics is limited in some regions due to the species
	abundance or because of the conservation status of the species, it provides an
	important connection to the plastic monitoring in OSPAR.

### 278 Priority 2 monitoring recommendations

Given that some countries may wish to explore litter and microplastic monitoring in additional
 environmental compartments because of regionally or locally specific questions, data gaps, or because
 they are transitioning from research to monitoring, we also present several **Priority 2 recommended monitoring compartments** (Table 3). These Priority 2 recommendations include compartments where
 further research is needed before they can be widely implemented for harmonized monitoring

	ord.
	rec
	lof
	sion of re
	official
	offi
	lal e
	e Ei
6/22	, th
/00/	ron
07	ferf
[ on	dif
5	t may differ from the final official
IL	It n
Z	on.
ER-	ositi
Ξ	mpc
EG	CO]
N-	age
E	d pr
a by ALFRED-WEGENER-INSTITUT	g al
Ā	litin
ub.com by ALFRED-WEGENER-INSTITUT on 07/06/22	ted manuscript prior to copy editing and page composition. It may differ from the final official ver
con	cop
oub.	tõ
led from cdnsciencepub	rior
cier	pt p
dns	ścij
шc	snue
aded from cdi	l m
ded	pted
loa	laccel
umo	le a
Ŏ	is th
ence	ipt
Sci	ISCI
ctic	าลท
Arc	u Z
	st-I
	s Ju
	Thi
	ıly.
	e or
	l use
	onal
	erst
	or p
	ш

approaches. The criteria that distinguish these compartments from the Priority 1 compartmentrecommendations include:

- (standardized) comparable or harmonized protocols are in place, but need to be further refined
   through implementation and a greater community of practice;
- 288 2) data may not be available in most regions of the Arctic, but the compartments can now be widely289 sampled with coordinated efforts;
- 290 3) program development in some regions is needed to ensure greater geographical coverage of the291 Arctic; and
- 4) additional monitoring efforts will support developments in infrastructure or technologies.

293 Using these criteria, the Priority 2 compartment recommendations include indicators for air 294 (atmospheric deposition), invertebrates, and fish (Table 3). The goal in the coming years should be to 295 further develop the techniques and capacities for these media that would allow their use in harmonized 296 monitoring approaches in the Arctic, so they can also be considered for baseline mapping and future 297 trend monitoring. Each compartment in the Priority 2 recommendations may include more than one 298 indicator, for example different invertebrate and fish species (Table 3). The choice of specific indicators 299 should balance the local and regional monitoring questions and the wish for harmonization across the 300 Arctic.

Table 3. Summary of the Priority 2 recommendations for monitoring of litter and microplastics in the

Environmental	Monitoring details
compartment	
Air via atmospheric	Sampling of microplastics in air can be based on atmospheric
deposition (Hamilton et al.	deposition using existing infrastructure and sampling efforts in several
In revision)	regions of the Arctic (i.e., the existing atmospheric monitoring stations
	in the Arctic; Wong et al. 2021). Studies in urban areas at temperate
	latitudes have shown airborne plastic pollution (e.g. Dris et al. 2016),
	but there is little information from remote regions to assess the long-
	range atmospheric transport of microplastics. Microplastics that are
	likely subjected to atmospheric transport are mainly < 300 $\mu m$ and
	consist of mostly microfibers. Plastic particles as small as 10 $\mu m$ can be
	detected in atmospheric deposition samples.
Invertebrates (Grøsvik et al.	Most invertebrates have demonstrated a capacity to ingest
In review-b)	microplastics, but current knowledge on microplastics in Arctic
	invertebrates is limited. Studies show that microplastics detected in
	invertebrates vary in densities and size depending on the feeding mode
	of the species examined. It is critical to have detailed knowledge of the
	ecology and feeding behaviour of the sampled species to correctly
	interpret microplastic data. It is also important to have insight into
	particle feeding dynamics in the specific species under the specific
	sampling conditions, because feeding rates and particle selectivity are
	highly circumstantial. Analysing a range of different invertebrate
	species can lead to a better understanding of the fate of microplastics
	in the benthic and pelagic environments, as well as answer questions
	related to trophic transfer and inform effect studies. The choice of
	species should also consider human consumer health considerations
	and levels in invertebrates should be related to critical levels for
	human ingestion.

Fish (Kögel et al. In revision) Studies on microplastic accumulation in fish from the Arctic region show highly variable results with relatively low incidence compared to other taxa. However, most studies only investigated the fish stomach content for plastic larger than 500 µm, whereas new studies show occurrence of plastic below that size in guts/gastrointestinal tissues, fillet and liver. Several species of fish are regularly sampled throughout much of the Arctic for various purposes, including chemical contaminant studies and stock assessments. The existing programs could be adapted for synergy to include microplastic studies. Different fish species can provide information on microplastic in the benthic and pelagic environments. This can result in data on microplastics of varying densities and size classes given that fish have different types of feeding habits. Thus, as with other species, it is critical to have a detailed knowledge about the feeding behaviour of the sampled species to correctly interpret microplastic data. Sampling of selected fish tissues can also provide information needed for questions relating to effects on Arctic ecosystems and human exposure when combined with the assessment of the condition of the organisms and critical levels for human ingestion.

### 305 Priority 3: currently no monitoring recommendations

Several compartments in the Arctic such as snow/ice, seabeds, terrestrial soils and mammals are 306 307 currently still in the exploratory phase with regard to systematic measurements of litter and 308 microplastics. Current studies are often widespread and limited to few locations, thus, a pan-Arctic 309 approach is currently not possible. We also classify these compartments as Priority 3 because we lack 310 basic understanding of what the data represent as well as basic methodological techniques for sample 311 treatment in the field and in the laboratory. Thus, we do not consider monitoring in these compartments as sufficiently developed to provide the data needed for different types of monitoring. 312 313 However, they still have the potential for source and surveillance monitoring, and should be considered in the context of this type of monitoring plan currently in development. Additionally, as sampling and 314

measurement techniques continue to be developed, these compartments should be re-assessed as fortheir use across the pan-Arctic.

### 317 Recommendations for source and surveillance monitoring

In addition to baseline and trend monitoring there is a need to identify sources of litter and
microplastics to the Arctic and to assess the effectiveness of mitigation actions and other measures,
such as those listed in the *Regional Action Plan on Marine Litter in the Arctic* (PAME 2021). Baseline
mapping followed by trend monitoring will support such assessments, but more focused efforts around
potential sources of litter and microplastics will be needed, including monitoring point sources and
accidental spills. The monitoring frequency should consider potential seasonal and inter-annual patterns
(Table 4).

325 As discussed in the Regional Action Plan on Marine Litter in the Arctic (PAME 2021), a suite of monitoring tools are recommended that can be used to track the effectiveness of the actions. Many 326 327 actions relate to Abandoned, Lost or otherwise Discarded Fishing Gear (ALDFG) because this is a large 328 component of the litter on many Arctic coastlines. For these actions, monitoring the seabed and 329 shorelines for litter is recommended. For actions that are examining the sources of plastic pollution via 330 waste and wastewater handling, depending on the location, shorelines, freshwater, terrestrial soils, 331 seawater, sediments, and marine birds via gull boluses should be considered. Regardless of the potential 332 source, a specific location-based approach should be taken to tailor the monitoring strategy to the 333 specific question and local conditions, including natural phenomena, such as major water exchange 334 events. In general, upstream monitoring, i.e. measuring as close to a source as possible, will increase the 335 chance of detecting changes both in quantity and composition of microplastic pollution. The link 336 between environmental pollution and relevant actions also becomes stronger.

Table 4. Summary of source and surveillance monitoring that may be undertaken in environmentalcompartments for litter and microplastics.

Environmental	Recommendation summary for source and surveillance monitoring		
compartment			
Air via atmospheric	Local samples around point sources can be used to detect microplastics in		
deposition (Hamilton et	relation to emissions to air and implemented actions. More widespread and		
al. In revision)	remote sampling can document which type of microplastic is deposited on		

Arctic Science Downloaded from cdnsciencepub.com by ALFRED-WEGENER-INSTITUT on 07/06/22 For personal use only. This Just-IN manuscript is the accepted manuscript prior to copy editing and page composition. It may differ from the final official version of record.

	the larger scale by long-range transport including remobilization processes.
	This information will also be useful for creating Arctic specific circulation
	models.
Snow/ice (Hamilton et	Local samples around point sources can be used to detect microplastics in
al. In revision)	relation to e.g. specific waste management tools and implemented actions.
	More widespread sampling can document how litter and microplastics are
	deposited and transported at the larger scale. This information will also be
	useful for creating Arctic specific circulation models.
Water (Martin et al. In	Sampling of both fresh- and seawater can be used to track sources of litter
review)	entering the Arctic aquatic environment. It can be difficult to target the
	specific site in which microplastics originating from a land-based source
	will concentrate; therefore, an understanding of local currents is needed.
	The best location for sampling is close to the entry point, whether the
	source is an effluent or an ice front. The interfaces land-water and ice-
	water are important to target.
Sediments (Martin et al.	Sampling of sediments at the littoral and the subtidal zones can be a useful
In review)	tool for surveillance monitoring of litter and microplastics. It can be
	difficult to target the specific site at which microplastics originating from a
	land-based source will settle; therefore, an understanding of local
	hydrodynamics is needed. Paired with beach surveys for litter, marine
	sediments can reflect how local sources influence microplastic levels and
	types in the surrounding areas.
Terrestrial soils	Although terrestrial soil sampling is not often considered in addressing
(Vermaire et al. In	marine litter and microplastics, in many regions the largest source of
review)	marine litter and microplastics is land-based. Monitoring terrestrial soils
	for microplastics can inform on how microplastics move from the land to
	the marine environment, and how this may be altered under different
	management scenarios. This will be particularly relevant in relation to
	climate change related melting of permafrost, e.g. under landfills or from
	atmospheric deposition.

Seabed (Grøsvik et al. In	Seabed surveys for litter can serve as a useful tool to track sources of litter.		
review-a)	This type of monitoring should be employed in regions where ALDFG may		
	be concentrated.		
Shorelines (Strand and	Shoreline surveys for litter are likely to be one of the main tools for		
Murphy In review)	surveillance monitoring of litter. Paired with marine sediment monitoring		
	for microplastics and accountability methods, beach surveys can indicate		
	sources of pollution. Areas susceptible to ALDFG accumulation and close to		
	landfills should be considered for this type of monitoring.		
Invertebrates (Grøsvik	Invertebrates with known ecology and functional group identity can be		
et al. In review-b)	used around local sites to examine how microplastics enter the biological		
	compartments and food chains. Links to human risk through seafood		
	consumption can be established.		
Fish (Kögel et al. In	Litter and microplastic assessments in fish with known ecology and		
revision)	migration patterns, or in landlocked species, can provide information on		
	local sources of pollution and human risk through consumption.		
Seabirds (Lusher et al. In	Bird species that regurgitate (i.e., gulls, skuas) can be used to track local		
revision)	sources of litter and microplastics because these samples are non-lethal to		
	the investigated birds and reflect their diet during the hours before		
	collection. Nest incorporation of litter by black-legged kittiwakes can also		
	be used to study local sources of litter and can be tracked over time easily		
	via community-based monitoring.		
Mammals (Lusher et al.	Both terrestrial and marine mammals can be used to understand the		
In revision)	sources and effects of litter through the identification of plastic		
	entanglement and ingestion. In case of mammals that ingest or are		
	entangled in plastic pieces, these items are usually sufficiently large and		
	intact often allow for source identification.		

339

### 340 Implementation of the Monitoring Plan

While we present a plan for pan-Arctic monitoring of litter and microplastics, the implementation of
such monitoring is the responsibility of national and regional governments. Long-term monitoring
efforts fall under the governance of a variety of mechanisms across the Arctic, with litter and

microplastics typically considered by groups also dealing with contaminants monitoring. Results from
 nationally or regionally governed monitoring program are typically assessed in a circumpolar context by
 AMAP.

We recommend that Arctic countries should consider implementation of monitoring in the most
relevant compartments within the selected Large Marine Ecosystems (LME) under their jurisdiction (Fig
3). This will allow for future spatial trend monitoring across large scale areas that experience similar
oceanographic conditions.

351 Monitoring programmes can be implemented in a variety of ways, including nationally led and 352 community based. Monitoring programs often involve infrastructure for observations and sampling, e.g. 353 research stations and observatories, but increasingly include community-based and crowd-sourced 354 science initiatives for locally organised sampling campaigns or large-scale collections of observations 355 reported via online platforms. Monitoring under the auspices of AMAP is usually initiated nationally or 356 regionally and implemented locally, typically in collaboration with local and Indigenous communities, 357 where applicable. Sampling strategies can include species-specific and opportunistic (sampling what is 358 feasible to catch) sampling, and a combination of both. The engagement with partners is important to 359 ensure that locally relevant questions are addressed, and that local expertise is included. Provencher et 360 al (In reivew) in this issue present a more detailed discussion on examples of how existing monitoring 361 programs can be expanded to include litter and microplastics.

It is also recommended that sampling for litter and microplastics be implemented into existing 362 363 monitoring efforts in the Arctic, for example programmes targeting chemical contaminants (Fig 2). One 364 example of implementing litter and microplastics monitoring via existing chemical contaminants 365 programs is the examination of seabirds and seals for ingested microplastics in northern Canada. Both 366 seabirds and seals are regularly collected by Inuit communities for contaminant analysis under the 367 Northern Contaminants Program (Braune et al. 2014; Houde et al. 2020), and since 2007 stomach 368 samples from the same individuals collected for contaminants research have also been examined for 369 microplastics (Baak et al. 2020; Bourdages et al. 2020).

There are furthermore more than 100 research stations and observatories located in the Arctic, some of which are designed to be permanent or semi-permanent. These stations can provide important support to litter and microplastics monitoring projects, especially in understudied environmental compartments (i.e. terrestrial soils). One example of how these research stations can contribute to litter and microplastics monitoring is demonstrated by the work at the long-term ecological research observatory
HAUSGARTEN, established by the Alfred Wegener Institute (Germany). Since 2002, the HAUSGARTEN
observatory in the Arctic has conducted marine plastic monitoring on the seafloor using towed seafloor
photography (Bergmann and Klages 2012; Tekman et al. 2017).

378 Community-based monitoring includes projects that are created, led, and carried out by community 379 groups. Monitoring projects may also include projects that are co-developed with communities, and 380 projects that are created and facilitated by outside principal investigators but led and carried out by 381 communities. The main benefits of these programs are that they concretely address community 382 concerns about plastics and tend to focus on local needs, methods, and goals, as recommended by the 383 recent National Inuit Research Strategy (ITK 2018). An example of a community-based project is 384 "Community Monitoring of Plastic Pollution in Wild Food and Environments in Nunatsiavut", a project of 385 the Inuit Nunatsiavut Government, funded by Canada's Northern Contaminants Program (Pijogge and 386 Liboiron 2021). The program focuses on plastic pollution in traditional food webs and culturally 387 important ecosystems for Inuit hunters and fishers and employs local Inuit to carry out research on their 388 own land.

389 Research projects that engage a broad section of the community (civic science, citizen science or crowd-390 sourced science) could also be employed in establishing litter and microplastic monitoring. This entails 391 the collection of scientific information and observations carried out by the general public, often as part 392 of a collaborative project led by a team of researchers that establish the methods and analyse the data. 393 These efforts are usually opportunistic, though they can be more regular if groups return to the same 394 places over time. An example of citizen science being carried out in the Arctic to monitor plastic litter 395 pollution is the use of the Marine Debris Tracker App. This is a free phone application that has been 396 created through a partnership with the US's NOAA Marine Debris Program and the Southeast Atlantic 397 Marine Debris Initiative at the University of Georgia. The app geotags plastic debris and uploads the data 398 to a centralized website for public use. Data have been collected in the Arctic in Canada, Norway, 399 Finland, and the USA (Alaska).

There are further national projects and efforts directed specifically towards tourists visiting the Arctic,
e.g. by cruise ships (e.g. Mallory et al. 2021; e.g. ARCTOUR project,

402 https://www.akvaplan.niva.no/en/projects-networks/malinor/). These projects aim to involve tourists in

403 marine litter sampling as part of research (crowd-sourced science) while at the same time stimulating

of record Arctic Science Downloaded from cdnsciencepub.com by ALFRED-WEGENER-INSTITUT on 07/06/22 For personal use only. This Just-IN manuscript is the accepted manuscript prior to copy editing and page composition. It may differ from the final official version

environmental awareness. These efforts are, however, not ethically straightforward since the increasingpressure of tourism in the Arctic is part of the pollution problem.

### 406 Focal regions and ecosystems with current data gaps

The data available on litter and microplastic in different environmental compartments are unevenly distributed across the Arctic (Fig 1). The Pacific region of the Arctic has very little information on litter and microplastic beyond beach litter and plastic ingestion in seabirds (Fig 1). The Russian Arctic is another region where there are limited data on plastic pollution, although several ongoing projects are aiming to explore and collect data on litter and microplastics (Grøsvik et al. 2018).

412 River systems have been identified as one of the key conduits of plastics from terrestrial environments 413 to the world's oceans transporting millions of tons of plastic annually to marine ecosystems (Horton et 414 al. 2017; Lebreton et al. 2017; Harris et al. 2021; Meijer et al. 2021). The basins of several large rivers 415 span the Arctic and the sub-Arctic regions, and thus could be a route for litter and microplastics from the south to more northern latitudes (PAME 2019; Frank et al. 2021; Meijer et al. 2021). In general, little 416 417 information is available on litter and microplastics in freshwater systems of the Arctic and more research 418 is needed to add to the understanding of freshwater sources, sinks, and circulation of litter and 419 microplastics. Source and surveillance monitoring should include large riverine systems and their 420 watersheds to track the transport and fate of litter and microplastics. Monitoring of these riverine 421 systems should include sampling along the flow of the river, and specifically upstream and downstream 422 major potential sources of litter and microplastics. To collect data relevant to modelling the riverine 423 input of litter and microplastics to the Arctic marine environment, monitoring in water and sediments should include monitoring within the estuaries of large rivers. 424

Local pollution sources are poorly investigated in the Arctic, which makes it difficult to determine their relative contribution to plastic pollution in the Arctic (PAME 2019). However, considering the general lack of sewage treatment and poor waste handling in the Arctic (Gunnarsdóttir et al. 2013; Halsband and Herzke 2019; Granberg et al. 2020), these contributions are likely important and should be subject to source and surveillance monitoring in environments and biota surrounding, e.g. outlets and dumping sites.

Generally, litter and microplastics have been studied to a greater extent in the marine environment than
in the atmospheric, freshwater and terrestrial environments. The understanding of the transport, fate
and accumulation of litter and microplastics in these compartments of the Arctic, and of their potential

© The Author(s) or their Institution(s)

434 effects on species in these areas is limited. Connecting the environmental compartments of the Arctic in 435 an ecosystem-based monitoring approach would provide a better understanding of the transport of 436 litter and microplastic to the Arctic and their fate within the Arctic, including levels, trends and sources. 437 This aspect is discussed in more detail in Provencher et al. (In reivew) in this special issue. In addition, 438 the atmospheric environment as a transport pathway of microplastics to the Arctic is not well-studied 439 (Hamilton et al. In revision). An increasing number of studies have indicated its significance (Bergmann 440 et al. 2019; Evangeliou et al. 2020), and atmospheric deposition has been recommended as a Priority 2 441 initiative. Atmospheric monitoring is also important with a view to developing transport models for 442 microplastics.

### 443 Data reporting

444 One of the purposes of harmonising monitoring guidelines, is to be able to compare observations over 445 time and space. To produce comparable observational data, it is important to harmonise methodology 446 and standardise data reporting. The use of harmonised terminology and setting of standards at the level 447 of data detail, along with the measurement of uncertainty, are critical parts of this process. For the 448 eleven environmental compartments considered here, a detailed discussion on metrics and terminology 449 for reporting is considered in AMAP (2021a), including a list of mandatory pieces of information for each 450 compartment.

451 Existing databases that could be considered for the reporting of litter and microplastic data include the 452 EBAS database hosted by the Norwegian Institute for Air Research (NILU), the Environmental Database (DOME) of the International Council for the Exploration of the Sea (ICES), EMODNet used in the EU 453 454 MSFD, OSPAR for shoreline and seabird data, the US's NOAA databases for shoreline data, and the Polar Data Catalogue (PDC). Databases already available for atmospheric pollution, like EBAS, can be modified 455 456 to store and publish monitoring data, linked with other atmospheric data from the same site. ICES, NILU, 457 NOAA, OSPAR, and PDC have developed standard procedures for the reporting of data to their 458 databases and these should be followed. These procedures define the minimum mandatory information 459 that must be reported but need to be adapted specifically for litter and microplastics for most 460 environmental compartments. In addition, the procedures support the reporting of optional 461 information, depending on the monitoring objectives. It is important to recognize that the various 462 databases handle different data parameters, and some level of harmonisation will be necessary across 463 the databases on a global level in order to facilitate comparisons. Data treatment will impact the data

generated in the future. Further discussions on data treatment and recommendations for data reportingare provided by Primpke et al. (In review) this issue.

### 466 Conclusion and next steps

Litter and microplastics monitoring and research questions in the Arctic are of high priority, as
governments and organizations around the world aim to reduce plastic pollution in the environment. By
examining what is known about litter and microplastics in 11 compartments we found that several
different types of monitoring can be addressed in a comprehensive way through combinations of these
environmental compartments (Table 5).

472 Table 5. Summary of the types of monitoring that can be addressed by litter and microplastic monitoring

473 via the eleven environmental compartments assessed in the monitoring plan.

Compartment	Immediate	Initial baseline	Source/Surveillance	Effect monitoring
	trend	mapping and future	monitoring	
	monitoring	trend monitoring		
Priority 1				
Shorelines	X		X	
Water	X		X	
Sediments	X		X	
Seabirds	X		X	Х
Priority 2				
Air		X	X	
Invertebrates		X	X	Х
Fish		X	X	Х
Priority 3				
Snow/ice			X	
Seabed			x	
Terrestrial soils			x	
Mammals			x	x

475 The proposed monitoring plan is envisioned as part of a series of phases of work on litter and 476 microplastics to be carried out under the auspices of AMAP. The monitoring plan we propose here is 477 based on best available knowledge at the time of writing, and the intention is to regularly update the 478 technical guidance and the monitoring plan to provide up to date information for evidence-based 479 decision making. Next steps will focus on implementing the recommendations above where possible, 480 and in context to what is relevant for a specific region of the Arctic. Future work will aim to build on this 481 increased information from the coordinated monitoring efforts to better inform discussions on sources, 482 transport, fate and biological effects of litter and microplastics.

### 483 Acknowledgements

484 We thank all the members of the AMAP Litter and Microplastics Expert Group for their foundational 485 work and discussions that supported the work here, including Stefano Aliani, Lis Bach, Melanie 486 Bergmann, Andy Booth, Lene Buhl-Mortensen, Maria Dam, Louise Feld, Geir W. Gabrielsen, Gunnar 487 Gerdts, Bjørn Einar Grøsvik, Hermann Dreki Guls, Ingeborg G. Hallanger, Halldór Pálmar Halldórsson, 488 Dorte Herzke, Liisa Jantunen, Max Liboiron, Kerstin Magnusson, Mark Mallory, Peter Murphy, Diane 489 Orihel, Liz Pijogge, Sebastian Primpke, Chelsea Rochman, Peter Ross, Jakob Strand, and Jesse Vermaire. 490 We acknowledge the following funding agencies supporting this work: Environment and Climate Change 491 Canada (JFP), Danish Environmental Protection Agency (Miljøstøtte til Arktis) (KV), Swedish 492 Environmental Protection Agency and funds by the PoF IV program "Changing Earth - Sustaining our 493 Future" Topic 6.4 of the German Helmholtz Association. TK was funded through the Institute of Marine 494 Research, Bergen, Norway by the Ministry of Trade, Industry and Fisheries, Norway. This work 495 contributes to a project that has received funding from European Union's Horizon 2020 Coordination and Support Action programme under Grant Agreement 101003805 (EUROqCHARM). This publication is 496 497 Eprint ID 55747 of the Alfred-Wegener-Institut, Helmholtz-Zentrum für Polar-und Meeresforschung. We 498 thank 2 reviewers who provided valuable feedback on this paper before publication.

### 499 References

500 AMAP. 2017. AMAP Assessment 2016: Chemicals of Emerging Arctic Concern. . Arctic Monitoring 501 and Assessment Programme (AMAP), , Oslo, Norway. 353 p. 502 AMAP. 2018. AMAP Assessment 2018: Arctic Ocean Acidification. Arctic Monitoring and 503 Assessment Programme (AMAP), Tromsø, Norway. 187 p. 504 AMAP. 2021a. AMAP Litter and Microplastics Monitoring Guidelines. Version 1.0. . Arctic 505 Monitoring and Assessment Programme (AMAP), Tromsø, Norway. 257 p. 506 AMAP. 2021b. AMAP Litter and Microplastics Monitoring Plan. Arctic Monitoring and Assessment 507 Programme (AMAP), Tromso, Norway. 23 pages p.

Arctic Science Downloaded from cdnsciencepub.com by ALFRED-WEGENER-INSTITUT on 07/06/22 For personal use only. This Just-IN manuscript is the accepted manuscript prior to copy editing and page composition. It may differ from the final official version of record.

508	Andrade, H., Glüge, J., Herzke, D., Ashta, N.M., Nayagar, S.M., and Scheringer, M. 2021. Oceanic
509	long-range transport of organic additives present in plastic products: an overview.
510	Environmental Sciences Europe. <b>33</b> (1): 85. doi: 10.1186/s12302-021-00522-x.
511	ArcticCouncil 2017. Fairbanks Declaration. Fairbanks, Alaska, USA: Arctic Council.
512	Baak, J.E., Linnebjerg, J.F., Barry, T., Gavrilo, M.V., Mallory, M.L., Price, C., and Provencher, J.F.
513	2020. Plastic ingestion by seabirds in the circumpolar Arctic: a review. Environmental
514	Reviews. <b>28</b> (4): 506-516. doi: 10.1139/er-2020-0029.
515	Bank, M.S., and Hansson, S.V. 2019. The Plastic Cycle: A Novel and Holistic Paradigm for the
516	Anthropocene. Environmental Science & Technology. <b>53</b> (13): 7177-7179. doi:
517	10.1021/acs.est.9b02942.
518	Bank, M.S., Swarzenski, P.W., Duarte, C.M., Rillig, M.C., Koelmans, A.A., Metian, M., Wright, S.,
519	Provencher, J.F., Sanden, M., Jordaan, A., Wagner, M., Thiel, M., and Ok, Y.S. 2021. Global
520	Plastic Pollution Observation System to Aid Policy. Environmental Science & Technology.
521	<b>55</b> (12): 7770-7775. doi: 10.1021/acs.est.1c00818.
522	Bergmann, M., and Klages, M. 2012. Increase of litter at the Arctic deep-sea observatory
523	HAUSGARTEN. Marine Pollution Bulletin. 64(12): 2734-2741. doi:
524	10.1016/j.marpolbul.2012.09.018.
525	Bergmann, M., Mützel, S., Primpke, S., Tekman, M.B., Trachsel, J., and Gerdts, G. 2019. White and
526	wonderful? Microplastics prevail in snow from the Alps to the Arctic. Science Advances.
527	<b>5</b> (8): eaax1157. doi: doi:10.1126/sciadv.aax1157.
528	Bourdages, M.P.T., Provencher, J.F., Sudlovenick, E., Ferguson, S.H., Young, B.G., Pelletier, N.,
529	Murphy, M.J.J., D'Addario, A., and Vermaire, J.C. 2020. No plastics detected in seal
530	(Phocidae) stomachs harvested in the eastern Canadian Arctic. Marine Pollution Bulletin.
531	<b>150</b> . doi: 10.1016/j.marpolbul.2019.110772.
532	Braune, B.M., Gaston, A.J., Gilchrist, H.G., Mallory, M.L., and Provencher, J.F. 2014. A geographical
533	comparison of mercury in seabirds in the eastern Canadian Arctic. Environment
534	International. <b>66:</b> 92-96. doi: 10.1016/j.envint.2014.01.027.
535	Collard, F., and Ask, A. 2021. Plastic ingestion by Arctic fauna: A review. Science of The Total
536	Environment. 786: 147462. doi: https://doi.org/10.1016/j.scitotenv.2021.147462.
537	Dietz, R., Letcher, R.J., Desforges, JP., Eulaers, I., Sonne, C., Wilson, S., Andersen-Ranberg, E.,
538	Basu, N., Barst, B.D., Bustnes, J.O., Bytingsvik, J., Ciesielski, T.M., Drevnick, P.E., Gabrielsen,
539	G.W., Haarr, A., Hylland, K., Jenssen, B.M., Levin, M., McKinney, M.A., Nørregaard, R.D.,
540	Pedersen, K.E., Provencher, J., Styrishave, B., Tartu, S., Aars, J., Ackerman, J.T., Rosing-
541	Asvid, A., Barrett, R., Bignert, A., Born, E.W., Branigan, M., Braune, B., Bryan, C.E., Dam, M.,
542	Eagles-Smith, C.A., Evans, M., Evans, T.J., Fisk, A.T., Gamberg, M., Gustavson, K., Hartman,
543	C.A., Helander, B., Herzog, M.P., Hoekstra, P.F., Houde, M., Hoydal, K., Jackson, A.K.,
544	Kucklick, J., Lie, E., Loseto, L., Mallory, M.L., Miljeteig, C., Mosbech, A., Muir, D.C.G.,
545	Nielsen, S.T., Peacock, E., Pedro, S., Peterson, S.H., Polder, A., Rigét, F.F., Roach, P., Saunes,
546	H., Sinding, MH.S., Skaare, J.U., Søndergaard, J., Stenson, G., Stern, G., Treu, G., Schuur,
547	S.S., and Víkingsson, G. 2019. Current state of knowledge on biological effects from
548	contaminants on arctic wildlife and fish. Science of The Total Environment. 696: 133792.
549	doi: <u>https://doi.org/10.1016/j.scitotenv.2019.133792</u> .
550	Dris, R., Gasperi, J., Saad, M., Mirande, C., and Tassin, B. 2016. Synthetic fibers in atmospheric
551	fallout: A source of microplastics in the environment? Marine Pollution Bulletin. <b>104</b> (1):
552	290-293. doi: <u>https://doi.org/10.1016/j.marpolbul.2016.01.006</u> .
553	EuropeanCommission 2022. Definition of a nanomaterial. Bruxelles, Belgium: European
554	Commission.

555	Evangeliou, N., Grythe, H., Klimont, Z., Heyes, C., Eckhardt, S., Lopez-Aparicio, S., and Stohl, A.
556	2020. Atmospheric transport is a major pathway of microplastics to remote regions.
557	Nature Communications. <b>11</b> (1): 3381. doi: 10.1038/s41467-020-17201-9.
558	Frainer, A., Primicerio, R., Dolgov, A., Fossheim, M., Johannesen, E., Lind, S., and Aschan, M. 2021.
559	Increased functional diversity warns of ecological transition in the Arctic. Proceedings of
560	the Royal Society B: Biological Sciences. 288(1948): 20210054. doi:
561	doi:10.1098/rspb.2021.0054.
562	Frainer, A., Primicerio, R., Kortsch, S., Aune, M., Dolgov, A.V., Fossheim, M., and Aschan, M.M.
563	2017. Climate-driven changes in functional biogeography of Arctic marine fish
564	communities. Proceedings of the National Academy of Sciences of the United States of
565	America. <b>114</b> (46): 12202-12207. doi: 10.1073/pnas.1706080114.
566	Frank, Y.A., Vorobiev, E.D., Vorobiev, D.S., Trifonov, A.A., Antsiferov, D.V., Soliman Hunter, T.,
567	Wilson, S.P., and Strezov, V. 2021. Preliminary Screening for Microplastic Concentrations in
568	the Surface Water of the Ob and Tom Rivers in Siberia, Russia. Sustainability. 13(1): 80.
569	Goldsmit, J., Archambault, P., Chust, G., Villarino, E., Liu, G., Lukovich, J.V., Barber, D.G., and
570	Howland, K.L. 2018. Projecting present and future habitat suitability of ship-mediated
571	aquatic invasive species in the Canadian Arctic. Biological Invasions. 20(2): 501-517. doi:
572	10.1007/s10530-017-1553-7.
573	Granberg, M., Winberg von Friesen, L., Ask, A., Collard, F., Magnusson, K., Eriksson Wiklund, AK.,
574	Murphy, F., Strand, J., Gabrielsen, G.W., and Bach, L. 2020. Microlitter in arctic marine
575	benthic food chains and the potential effects for sediment dwelling fauna. IVL Swedish
576	Environmental Research Institute.
577	Grøsvik, B.E., Buhl-Mortensen, L., and Booth, A.M. In review-a. Monitoring litter on Arctic seabeds.
578	Arctic Science. <b>TBD</b> .
579	Grøsvik, B.E., Granberg, M., Kögel, T., Lusher, A.L., Gomiero, A., Halldorsson, H., Madsen, A., Baak,
580	J.E., Guls, H., and Magnusson, K. In review-b. Microplastics in arctic invertebrates- Status
581	on occurrence and recommendations for future monitoring. Arctic Science. <b>TBD</b> .
582	Grøsvik, B.E., Prokhorova, T., Eriksen, E., Krivosheya, P., Horneland, P.A., and Prozorkevich, D.
583	2018. Assessment of Marine Litter in the Barents Sea, a Part of the Joint Norwegian-
584	Russian Ecosystem Survey. Frontiers in Marine Science. 5(72). doi:
585	10.3389/fmars.2018.00072.
586	Gunnarsdóttir, R., Jenssen, P.D., Erland Jensen, P., Villumsen, A., and Kallenborn, R. 2013. A review
587	of wastewater handling in the Arctic with special reference to pharmaceuticals and
588	personal care products (PPCPs) and microbial pollution. Ecological Engineering. <b>50:</b> 76-85.
589	doi: https://doi.org/10.1016/j.ecoleng.2012.04.025.
590	Halsband, C., and Herzke, D. 2019. Plastic litter in the European Arctic: What do we know?
591	Emerging Contaminants. 5: 308-318. doi: <u>https://doi.org/10.1016/j.emcon.2019.11.001</u> .
592	Hamilton, B.M., Jantunen, L., Bergmann, M., Vorkamp, K., Aherne, J., Magnusson, K., Herzke, D.,
593	Granberg, M., Hallanger, I., Gomiero, A., and Peeken, I. In revision. Monitoring
594	microplastics in the atmosphere and cryosphere in the circumpolar North: A case for multi-
595	compartment monitoring. Arctic Science. <b>TBD</b> .
596	Harris, P.T., Westerveld, L., Nyberg, B., Maes, T., Macmillan-Lawler, M., and Appelquist, L.R. 2021.
597	Exposure of coastal environments to river-sourced plastic pollution. Science of The Total
598	Environment. <b>769:</b> 145222. doi: <u>https://doi.org/10.1016/j.scitotenv.2021.145222</u> .
599	Horton, A.A., Walton, A., Spurgeon, D.J., Lahive, E., and Svendsen, C. 2017. Microplastics in
600	freshwater and terrestrial environments: Evaluating the current understanding to identify
601	the knowledge gaps and future research priorities. Science of The Total Environment. 586:
602	127-141. doi: <u>https://doi.org/10.1016/j.scitotenv.2017.01.190</u> .

603 604 605	Houde, M., Taranu, Z.E., Wang, X., Young, B., Gagnon, P., Ferguson, S.H., Kwan, M., and Muir, D.C.G. 2020. Mercury in Ringed Seals (Pusa hispida) from the Canadian Arctic in Relation to Time and Climate Parameters. Environ Toxicol Chem. <b>39</b> (12): 2462-2474. doi:
606	10.1002/etc.4865.
607	ITK. 2018. National Inuit Strategy on Research. Inuit Tapiriit Kanatami, Ottawa, Canada.
608	Jorgensen, L.L., Primicerio, R., Ingvaldsen, R.B., Fossheim, M., Strelkova, N., Thangstad, T.H.,
609	Manushin, I., and Zakharov, D. 2019. Impact of multiple stressors on sea bed fauna in a
610	warming Arctic. Marine Ecology Progress Series. 608: 1-12. doi: 10.3354/meps12803.
611	Kögel, T., Hamilton, B.M., Granberg, M., Provencher, J.F., Hammer, S., Gomiero, A., Magnusson, K.,
612	and Lusher, A. In revision. Current efforts on microplastic monitoring in Arctic fish and how
613	to proceed. Arctic Science. <b>TBD</b> .
614	Lebreton, L.C.M., van der Zwet, J., Damsteeg, JW., Slat, B., Andrady, A., and Reisser, J. 2017. River
615	plastic emissions to the world's oceans. Nature Communications. 8(1): 15611. doi:
616	10.1038/ncomms15611.
617	Levin, P.S., Kelble, C.R., Shuford, R.L., Ainsworth, C., deReynier, Y., Dunsmore, R., Fogarty, M.J.,
618	Holsman, K., Howell, E.A., Monaco, M.E., Oakes, S.A., and Werner, F. 2013. Guidance for
619	implementation of integrated ecosystem assessments: a US perspective. ICES Journal of
620	Marine Science. 71(5): 1198-1204. doi: 10.1093/icesjms/fst112.
621	Lusher, A., Provencher, J.F., Baak, J.E., Hamilton, B.M., Vorkamp, K., Hallanger, I., Pijogge, L.,
622	Liboiron, M., Bourdages, M.P.T., Hammer, S., Gavrilo, M., Vermaire, J.C., Linnebjerg, J.F.,
623	Mallory, M.L., and Gabrielsen, G.W. In revision. Monitoring litter and microplastics in Arctic
624	birds and mammals. Arctic Science. <b>TBD</b> .
625	Mallory, M.L., Baak, J., Gjerdrum, C., Mallory, O.E., Manley, B., Swan, C., and Provencher, J.F. 2021.
626	Anthropogenic litter in marine waters and coastlines of Arctic Canada and West Greenland.
627	Science of The Total Environment. <b>783:</b> 146971. doi:
027	Science of the rotal Environment. <b>765.</b> 140971. doi.
628	https://doi.org/10.1016/j.scitotenv.2021.146971.
628	https://doi.org/10.1016/j.scitotenv.2021.146971.
628 629 630 631	<ul> <li><u>https://doi.org/10.1016/j.scitotenv.2021.146971</u>.</li> <li>Martin, J., Granberg, M., Provencher, J.F., Liboiron, M., Pijogge, L., Magnusson, K., Hallanger, I., Bergmann, M., Aliani, S., Gomiero, A., Grøsvik, B.E., Vermaire, J.C., Primpke, S., and Lusher, A. In review. The power of multi-matrix monitoring in the Pan-Arctic region: plastics in</li> </ul>
628 629 630 631 632	<ul> <li><u>https://doi.org/10.1016/j.scitotenv.2021.146971</u>.</li> <li>Martin, J., Granberg, M., Provencher, J.F., Liboiron, M., Pijogge, L., Magnusson, K., Hallanger, I., Bergmann, M., Aliani, S., Gomiero, A., Grøsvik, B.E., Vermaire, J.C., Primpke, S., and Lusher, A. In review. The power of multi-matrix monitoring in the Pan-Arctic region: plastics in water and sediment. Arctic Science. <b>TBD</b>.</li> </ul>
628 629 630 631 632 633	<ul> <li><u>https://doi.org/10.1016/j.scitotenv.2021.146971</u>.</li> <li>Martin, J., Granberg, M., Provencher, J.F., Liboiron, M., Pijogge, L., Magnusson, K., Hallanger, I., Bergmann, M., Aliani, S., Gomiero, A., Grøsvik, B.E., Vermaire, J.C., Primpke, S., and Lusher, A. In review. The power of multi-matrix monitoring in the Pan-Arctic region: plastics in water and sediment. Arctic Science. <b>TBD</b>.</li> <li>Meijer, L.J.J., Emmerik, T.v., Ent, R.v.d., Schmidt, C., and Lebreton, L. 2021. More than 1000 rivers</li> </ul>
628 629 630 631 632 633 634	<ul> <li><u>https://doi.org/10.1016/j.scitotenv.2021.146971</u>.</li> <li>Martin, J., Granberg, M., Provencher, J.F., Liboiron, M., Pijogge, L., Magnusson, K., Hallanger, I., Bergmann, M., Aliani, S., Gomiero, A., Grøsvik, B.E., Vermaire, J.C., Primpke, S., and Lusher, A. In review. The power of multi-matrix monitoring in the Pan-Arctic region: plastics in water and sediment. Arctic Science. <b>TBD</b>.</li> <li>Meijer, L.J.J., Emmerik, T.v., Ent, R.v.d., Schmidt, C., and Lebreton, L. 2021. More than 1000 rivers account for 80% of global riverine plastic emissions into the ocean. Science Advances.</li> </ul>
628 629 630 631 632 633	<ul> <li><u>https://doi.org/10.1016/j.scitotenv.2021.146971</u>.</li> <li>Martin, J., Granberg, M., Provencher, J.F., Liboiron, M., Pijogge, L., Magnusson, K., Hallanger, I., Bergmann, M., Aliani, S., Gomiero, A., Grøsvik, B.E., Vermaire, J.C., Primpke, S., and Lusher, A. In review. The power of multi-matrix monitoring in the Pan-Arctic region: plastics in water and sediment. Arctic Science. <b>TBD</b>.</li> <li>Meijer, L.J.J., Emmerik, T.v., Ent, R.v.d., Schmidt, C., and Lebreton, L. 2021. More than 1000 rivers account for 80% of global riverine plastic emissions into the ocean. Science Advances. <b>7</b>(18): eaaz5803. doi: doi:10.1126/sciadv.aaz5803.</li> </ul>
628 629 630 631 632 633 634 635 636	<ul> <li><u>https://doi.org/10.1016/j.scitotenv.2021.146971</u>.</li> <li>Martin, J., Granberg, M., Provencher, J.F., Liboiron, M., Pijogge, L., Magnusson, K., Hallanger, I., Bergmann, M., Aliani, S., Gomiero, A., Grøsvik, B.E., Vermaire, J.C., Primpke, S., and Lusher, A. In review. The power of multi-matrix monitoring in the Pan-Arctic region: plastics in water and sediment. Arctic Science. <b>TBD</b>.</li> <li>Meijer, L.J.J., Emmerik, T.v., Ent, R.v.d., Schmidt, C., and Lebreton, L. 2021. More than 1000 rivers account for 80% of global riverine plastic emissions into the ocean. Science Advances. <b>7</b>(18): eaaz5803. doi: doi:10.1126/sciadv.aaz5803.</li> <li>Orr, J.A., Vinebrooke, R.D., Jackson, M.C., Kroeker, K.J., Kordas, R.L., Mantyka-Pringle, C., Van den</li> </ul>
628 629 630 631 632 633 634 635 636 636	<ul> <li><u>https://doi.org/10.1016/j.scitotenv.2021.146971</u>.</li> <li>Martin, J., Granberg, M., Provencher, J.F., Liboiron, M., Pijogge, L., Magnusson, K., Hallanger, I., Bergmann, M., Aliani, S., Gomiero, A., Grøsvik, B.E., Vermaire, J.C., Primpke, S., and Lusher, A. In review. The power of multi-matrix monitoring in the Pan-Arctic region: plastics in water and sediment. Arctic Science. <b>TBD</b>.</li> <li>Meijer, L.J.J., Emmerik, T.v., Ent, R.v.d., Schmidt, C., and Lebreton, L. 2021. More than 1000 rivers account for 80% of global riverine plastic emissions into the ocean. Science Advances. <b>7</b>(18): eaaz5803. doi: doi:10.1126/sciadv.aaz5803.</li> <li>Orr, J.A., Vinebrooke, R.D., Jackson, M.C., Kroeker, K.J., Kordas, R.L., Mantyka-Pringle, C., Van den Brink, P.J., De Laender, F., Stoks, R., Holmstrup, M., Matthaei, C.D., Monk, W.A., Penk,</li> </ul>
628 629 630 631 632 633 634 635 636 637 638	<ul> <li><u>https://doi.org/10.1016/j.scitotenv.2021.146971</u>.</li> <li>Martin, J., Granberg, M., Provencher, J.F., Liboiron, M., Pijogge, L., Magnusson, K., Hallanger, I., Bergmann, M., Aliani, S., Gomiero, A., Grøsvik, B.E., Vermaire, J.C., Primpke, S., and Lusher, A. In review. The power of multi-matrix monitoring in the Pan-Arctic region: plastics in water and sediment. Arctic Science. <b>TBD</b>.</li> <li>Meijer, L.J.J., Emmerik, T.v., Ent, R.v.d., Schmidt, C., and Lebreton, L. 2021. More than 1000 rivers account for 80% of global riverine plastic emissions into the ocean. Science Advances. <b>7</b>(18): eaaz5803. doi: doi:10.1126/sciadv.aaz5803.</li> <li>Orr, J.A., Vinebrooke, R.D., Jackson, M.C., Kroeker, K.J., Kordas, R.L., Mantyka-Pringle, C., Van den Brink, P.J., De Laender, F., Stoks, R., Holmstrup, M., Matthaei, C.D., Monk, W.A., Penk, M.R., Leuzinger, S., Schäfer, R.B., and Piggott, J.J. 2020. Towards a unified study of multiple</li> </ul>
628 629 630 631 632 633 634 635 636 637 638 639	<ul> <li><u>https://doi.org/10.1016/j.scitotenv.2021.146971</u>.</li> <li>Martin, J., Granberg, M., Provencher, J.F., Liboiron, M., Pijogge, L., Magnusson, K., Hallanger, I., Bergmann, M., Aliani, S., Gomiero, A., Grøsvik, B.E., Vermaire, J.C., Primpke, S., and Lusher, A. In review. The power of multi-matrix monitoring in the Pan-Arctic region: plastics in water and sediment. Arctic Science. <b>TBD</b>.</li> <li>Meijer, L.J.J., Emmerik, T.v., Ent, R.v.d., Schmidt, C., and Lebreton, L. 2021. More than 1000 rivers account for 80% of global riverine plastic emissions into the ocean. Science Advances. <b>7</b>(18): eaaz5803. doi: doi:10.1126/sciadv.aaz5803.</li> <li>Orr, J.A., Vinebrooke, R.D., Jackson, M.C., Kroeker, K.J., Kordas, R.L., Mantyka-Pringle, C., Van den Brink, P.J., De Laender, F., Stoks, R., Holmstrup, M., Matthaei, C.D., Monk, W.A., Penk, M.R., Leuzinger, S., Schäfer, R.B., and Piggott, J.J. 2020. Towards a unified study of multiple stressors: divisions and common goals across research disciplines. Proceedings of the Royal</li> </ul>
628 629 630 631 632 633 634 635 636 637 638 639 640	<ul> <li><u>https://doi.org/10.1016/j.scitotenv.2021.146971</u>.</li> <li>Martin, J., Granberg, M., Provencher, J.F., Liboiron, M., Pijogge, L., Magnusson, K., Hallanger, I., Bergmann, M., Aliani, S., Gomiero, A., Grøsvik, B.E., Vermaire, J.C., Primpke, S., and Lusher, A. In review. The power of multi-matrix monitoring in the Pan-Arctic region: plastics in water and sediment. Arctic Science. <b>TBD</b>.</li> <li>Meijer, L.J.J., Emmerik, T.v., Ent, R.v.d., Schmidt, C., and Lebreton, L. 2021. More than 1000 rivers account for 80% of global riverine plastic emissions into the ocean. Science Advances. <b>7</b>(18): eaaz5803. doi: doi:10.1126/sciadv.aaz5803.</li> <li>Orr, J.A., Vinebrooke, R.D., Jackson, M.C., Kroeker, K.J., Kordas, R.L., Mantyka-Pringle, C., Van den Brink, P.J., De Laender, F., Stoks, R., Holmstrup, M., Matthaei, C.D., Monk, W.A., Penk, M.R., Leuzinger, S., Schäfer, R.B., and Piggott, J.J. 2020. Towards a unified study of multiple stressors: divisions and common goals across research disciplines. Proceedings of the Royal Society B: Biological Sciences. <b>287</b>(1926): 20200421. doi: doi:10.1098/rspb.2020.0421.</li> </ul>
628 629 630 631 632 633 634 635 636 637 638 639 640 641	<ul> <li><u>https://doi.org/10.1016/j.scitotenv.2021.146971</u>.</li> <li>Martin, J., Granberg, M., Provencher, J.F., Liboiron, M., Pijogge, L., Magnusson, K., Hallanger, I., Bergmann, M., Aliani, S., Gomiero, A., Grøsvik, B.E., Vermaire, J.C., Primpke, S., and Lusher, A. In review. The power of multi-matrix monitoring in the Pan-Arctic region: plastics in water and sediment. Arctic Science. <b>TBD</b>.</li> <li>Meijer, L.J.J., Emmerik, T.v., Ent, R.v.d., Schmidt, C., and Lebreton, L. 2021. More than 1000 rivers account for 80% of global riverine plastic emissions into the ocean. Science Advances. <b>7</b>(18): eaaz5803. doi: doi:10.1126/sciadv.aaz5803.</li> <li>Orr, J.A., Vinebrooke, R.D., Jackson, M.C., Kroeker, K.J., Kordas, R.L., Mantyka-Pringle, C., Van den Brink, P.J., De Laender, F., Stoks, R., Holmstrup, M., Matthaei, C.D., Monk, W.A., Penk, M.R., Leuzinger, S., Schäfer, R.B., and Piggott, J.J. 2020. Towards a unified study of multiple stressors: divisions and common goals across research disciplines. Proceedings of the Royal Society B: Biological Sciences. <b>287</b>(1926): 20200421. doi: doi:10.1098/rspb.2020.0421.</li> <li>PAME. 2019. Desktop Study on Marine Litter including Microplastics in the Arctic. Protection of</li> </ul>
628 629 630 631 632 633 634 635 636 637 638 639 640 641 642	<ul> <li><u>https://doi.org/10.1016/j.scitotenv.2021.146971</u>.</li> <li>Martin, J., Granberg, M., Provencher, J.F., Liboiron, M., Pijogge, L., Magnusson, K., Hallanger, I., Bergmann, M., Aliani, S., Gomiero, A., Grøsvik, B.E., Vermaire, J.C., Primpke, S., and Lusher, A. In review. The power of multi-matrix monitoring in the Pan-Arctic region: plastics in water and sediment. Arctic Science. <b>TBD</b>.</li> <li>Meijer, L.J.J., Emmerik, T.V., Ent, R.V.d., Schmidt, C., and Lebreton, L. 2021. More than 1000 rivers account for 80% of global riverine plastic emissions into the ocean. Science Advances. <b>7</b>(18): eaaz5803. doi: doi:10.1126/sciadv.aaz5803.</li> <li>Orr, J.A., Vinebrooke, R.D., Jackson, M.C., Kroeker, K.J., Kordas, R.L., Mantyka-Pringle, C., Van den Brink, P.J., De Laender, F., Stoks, R., Holmstrup, M., Matthaei, C.D., Monk, W.A., Penk, M.R., Leuzinger, S., Schäfer, R.B., and Piggott, J.J. 2020. Towards a unified study of multiple stressors: divisions and common goals across research disciplines. Proceedings of the Royal Society B: Biological Sciences. <b>287</b>(1926): 20200421. doi: doi:10.1098/rspb.2020.0421.</li> <li>PAME. 2019. Desktop Study on Marine Litter including Microplastics in the Arctic. Protection of the Arctic Marine Environment (PAME), Akureyri, Iceland.</li> </ul>
628 629 630 631 632 633 634 635 636 637 638 639 640 641 642 643	<ul> <li>https://doi.org/10.1016/j.scitotenv.2021.146971.</li> <li>Martin, J., Granberg, M., Provencher, J.F., Liboiron, M., Pijogge, L., Magnusson, K., Hallanger, I., Bergmann, M., Aliani, S., Gomiero, A., Grøsvik, B.E., Vermaire, J.C., Primpke, S., and Lusher, A. In review. The power of multi-matrix monitoring in the Pan-Arctic region: plastics in water and sediment. Arctic Science. <b>TBD</b>.</li> <li>Meijer, L.J.J., Emmerik, T.v., Ent, R.v.d., Schmidt, C., and Lebreton, L. 2021. More than 1000 rivers account for 80% of global riverine plastic emissions into the ocean. Science Advances. <b>7</b>(18): eaaz5803. doi: doi:10.1126/sciadv.aaz5803.</li> <li>Orr, J.A., Vinebrooke, R.D., Jackson, M.C., Kroeker, K.J., Kordas, R.L., Mantyka-Pringle, C., Van den Brink, P.J., De Laender, F., Stoks, R., Holmstrup, M., Matthaei, C.D., Monk, W.A., Penk, M.R., Leuzinger, S., Schäfer, R.B., and Piggott, J.J. 2020. Towards a unified study of multiple stressors: divisions and common goals across research disciplines. Proceedings of the Royal Society B: Biological Sciences. <b>287</b>(1926): 20200421. doi: doi:10.1098/rspb.2020.0421.</li> <li>PAME. 2019. Desktop Study on Marine Litter including Microplastics in the Arctic. Protection of the Arctic Marine</li> </ul>
628 629 630 631 632 633 634 635 636 637 638 637 638 639 640 641 642 643 644	<ul> <li>https://doi.org/10.1016/j.scitotenv.2021.146971.</li> <li>Martin, J., Granberg, M., Provencher, J.F., Liboiron, M., Pijogge, L., Magnusson, K., Hallanger, I., Bergmann, M., Aliani, S., Gomiero, A., Grøsvik, B.E., Vermaire, J.C., Primpke, S., and Lusher, A. In review. The power of multi-matrix monitoring in the Pan-Arctic region: plastics in water and sediment. Arctic Science. <b>TBD</b>.</li> <li>Meijer, L.J.J., Emmerik, T.v., Ent, R.v.d., Schmidt, C., and Lebreton, L. 2021. More than 1000 rivers account for 80% of global riverine plastic emissions into the ocean. Science Advances. <b>7</b>(18): eaaz5803. doi: doi:10.1126/sciadv.aaz5803.</li> <li>Orr, J.A., Vinebrooke, R.D., Jackson, M.C., Kroeker, K.J., Kordas, R.L., Mantyka-Pringle, C., Van den Brink, P.J., De Laender, F., Stoks, R., Holmstrup, M., Matthaei, C.D., Monk, W.A., Penk, M.R., Leuzinger, S., Schäfer, R.B., and Piggott, J.J. 2020. Towards a unified study of multiple stressors: divisions and common goals across research disciplines. Proceedings of the Royal Society B: Biological Sciences. <b>287</b>(1926): 20200421. doi: doi:10.1098/rspb.2020.0421.</li> <li>PAME. 2019. Desktop Study on Marine Litter including Microplastics in the Arctic. Protection of the Arctic Marine Environment (PAME), Akureyri, Iceland.</li> <li>PAME. 2021. Regional Action Plan on Marine Litter in the Arctic. Protection of the Arctic Marine Environment (PAME), Akureyri, Iceland. 24 p.</li> </ul>
628 629 630 631 632 633 634 635 636 637 638 639 640 641 642 643 644 645	<ul> <li><u>https://doi.org/10.1016/j.scitotenv.2021.146971.</u></li> <li>Martin, J., Granberg, M., Provencher, J.F., Liboiron, M., Pijogge, L., Magnusson, K., Hallanger, I., Bergmann, M., Aliani, S., Gomiero, A., Grøsvik, B.E., Vermaire, J.C., Primpke, S., and Lusher, A. In review. The power of multi-matrix monitoring in the Pan-Arctic region: plastics in water and sediment. Arctic Science. <b>TBD</b>.</li> <li>Meijer, L.J.J., Emmerik, T.v., Ent, R.v.d., Schmidt, C., and Lebreton, L. 2021. More than 1000 rivers account for 80% of global riverine plastic emissions into the ocean. Science Advances. <b>7</b>(18): eaaz5803. doi: doi:10.1126/sciadv.aaz5803.</li> <li>Orr, J.A., Vinebrooke, R.D., Jackson, M.C., Kroeker, K.J., Kordas, R.L., Mantyka-Pringle, C., Van den Brink, P.J., De Laender, F., Stoks, R., Holmstrup, M., Matthaei, C.D., Monk, W.A., Penk, M.R., Leuzinger, S., Schäfer, R.B., and Piggott, J.J. 2020. Towards a unified study of multiple stressors: divisions and common goals across research disciplines. Proceedings of the Royal Society B: Biological Sciences. <b>287</b>(1926): 20200421. doi: doi:10.1098/rspb.2020.0421.</li> <li>PAME. 2019. Desktop Study on Marine Litter including Microplastics in the Arctic. Protection of the Arctic Marine Environment (PAME), Akureyri, Iceland.</li> <li>PAME. 2021. Regional Action Plan on Marine Litter in the Arctic. Protection of the Arctic Marine Environment (PAME), Akureyri, Iceland. 24 p.</li> <li>Pijogge, L., and Liboiron, M. 2021. SuliaKaKatigelluta: Community Monitoring of Plastic Pollution in</li> </ul>
628 629 630 631 632 633 634 635 636 637 638 639 640 641 642 643 644 645 646	<ul> <li><u>https://doi.org/10.1016/j.scitotenv.2021.146971.</u></li> <li>Martin, J., Granberg, M., Provencher, J.F., Liboiron, M., Pijogge, L., Magnusson, K., Hallanger, I., Bergmann, M., Aliani, S., Gomiero, A., Grøsvik, B.E., Vermaire, J.C., Primpke, S., and Lusher, A. In review. The power of multi-matrix monitoring in the Pan-Arctic region: plastics in water and sediment. Arctic Science. <b>TBD</b>.</li> <li>Meijer, L.J.J., Emmerik, T.v., Ent, R.v.d., Schmidt, C., and Lebreton, L. 2021. More than 1000 rivers account for 80% of global riverine plastic emissions into the ocean. Science Advances. <b>7</b>(18): eaaz5803. doi: doi:10.1126/sciadv.aaz5803.</li> <li>Orr, J.A., Vinebrooke, R.D., Jackson, M.C., Kroeker, K.J., Kordas, R.L., Mantyka-Pringle, C., Van den Brink, P.J., De Laender, F., Stoks, R., Holmstrup, M., Matthaei, C.D., Monk, W.A., Penk, M.R., Leuzinger, S., Schäfer, R.B., and Piggott, J.J. 2020. Towards a unified study of multiple stressors: divisions and common goals across research disciplines. Proceedings of the Royal Society B: Biological Sciences. <b>287</b>(1926): 20200421. doi: 10.1098/rspb.2020.0421.</li> <li>PAME. 2019. Desktop Study on Marine Litter including Microplastics in the Arctic. Protection of the Arctic Marine Environment (PAME), Akureyri, Iceland.</li> <li>PAME. 2021. Regional Action Plan on Marine Litter in the Arctic. Protection of the Arctic Marine Environment (PAME), Akureyri, Iceland. 24 p.</li> <li>Pijogge, L., and Liboiron, M. 2021. SuliaKaKatigelluta: Community Monitoring of Plastic Pollution in Nunatsiavut. Canada.</li> </ul>
628 629 630 631 632 633 634 635 636 637 638 639 640 641 642 643 644 645 646 647	<ul> <li>https://doi.org/10.1016/j.scitotenv.2021.146971.</li> <li>Martin, J., Granberg, M., Provencher, J.F., Liboiron, M., Pijogge, L., Magnusson, K., Hallanger, I., Bergmann, M., Aliani, S., Gomiero, A., Grøsvik, B.E., Vermaire, J.C., Primpke, S., and Lusher, A. In review. The power of multi-matrix monitoring in the Pan-Arctic region: plastics in water and sediment. Arctic Science. <b>TBD</b>.</li> <li>Meijer, L.J.J., Emmerik, T.v., Ent, R.v.d., Schmidt, C., and Lebreton, L. 2021. More than 1000 rivers account for 80% of global riverine plastic emissions into the ocean. Science Advances. <b>7</b>(18): eaaz5803. doi: doi:10.1126/sciadv.aaz5803.</li> <li>Orr, J.A., Vinebrooke, R.D., Jackson, M.C., Kroeker, K.J., Kordas, R.L., Mantyka-Pringle, C., Van den Brink, P.J., De Laender, F., Stoks, R., Holmstrup, M., Matthaei, C.D., Monk, W.A., Penk, M.R., Leuzinger, S., Schäfer, R.B., and Piggott, J.J. 2020. Towards a unified study of multiple stressors: divisions and common goals across research disciplines. Proceedings of the Royal Society B: Biological Sciences. <b>287</b>(1926): 20200421. doi: doi:10.1098/rspb.2020.0421.</li> <li>PAME. 2019. Desktop Study on Marine Litter including Microplastics in the Arctic. Protection of the Arctic Marine Environment (PAME), Akureyri, Iceland.</li> <li>PAME. 2021. Regional Action Plan on Marine Litter in the Arctic. Protection of the Arctic Marine Environment (PAME), Akureyri, Iceland. 24 p.</li> <li>Pijogge, L., and Liboiron, M. 2021. SuliaKaKatigelluta: Community Monitoring of Plastic Pollution in Nunatsiavut. Canada.</li> <li>Primpke, S., Booth, A.M., Gerdts, G., Gomiero, A., Kögel, T., Lusher, A., Strand, J., Scholz-Böttcher,</li> </ul>
628 629 630 631 632 633 634 635 636 637 638 639 640 641 642 643 644 645 644 645 646 647 648	<ul> <li>https://doi.org/10.1016/j.scitotenv.2021.146971.</li> <li>Martin, J., Granberg, M., Provencher, J.F., Liboiron, M., Pijogge, L., Magnusson, K., Hallanger, I., Bergmann, M., Aliani, S., Gomiero, A., Grøsvik, B.E., Vermaire, J.C., Primpke, S., and Lusher, A. In review. The power of multi-matrix monitoring in the Pan-Arctic region: plastics in water and sediment. Arctic Science. <b>TBD</b>.</li> <li>Meijer, L.J.J., Emmerik, T.v., Ent, R.v.d., Schmidt, C., and Lebreton, L. 2021. More than 1000 rivers account for 80% of global riverine plastic emissions into the ocean. Science Advances. <b>7</b>(18): eaaz5803. doi: doi:10.1126/sciadv.aaz5803.</li> <li>Orr, J.A., Vinebrooke, R.D., Jackson, M.C., Kroeker, K.J., Kordas, R.L., Mantyka-Pringle, C., Van den Brink, P.J., De Laender, F., Stoks, R., Holmstrup, M., Matthaei, C.D., Monk, W.A., Penk, M.R., Leuzinger, S., Schäfer, R.B., and Piggott, J.J. 2020. Towards a unified study of multiple stressors: divisions and common goals across research disciplines. Proceedings of the Royal Society B: Biological Sciences. <b>287</b>(1926): 20200421. doi: 10.1098/rspb.2020.0421.</li> <li>PAME. 2019. Desktop Study on Marine Litter including Microplastics in the Arctic. Protection of the Arctic Marine Environment (PAME), Akureyri, Iceland.</li> <li>PAME. 2021. Regional Action Plan on Marine Litter in the Arctic. Protection of the Arctic Marine Environment (PAME), Akureyri, Iceland.</li> <li>Pijogge, L., and Liboiron, M. 2021. SuliaKaKatigelluta: Community Monitoring of Plastic Pollution in Nunatsiavut. Canada.</li> <li>Primpke, S., Booth, A.M., Gerdts, G., Gomiero, A., Kögel, T., Lusher, A., Strand, J., Scholz-Böttcher, B.M., Galgani, F., Provencher, J.F., Aliani, S., Patankar, S., and Vorkamp, K. In review.</li> </ul>
628 629 630 631 632 633 634 635 636 637 638 639 640 641 642 643 644 645 646 647	<ul> <li>https://doi.org/10.1016/j.scitotenv.2021.146971.</li> <li>Martin, J., Granberg, M., Provencher, J.F., Liboiron, M., Pijogge, L., Magnusson, K., Hallanger, I., Bergmann, M., Aliani, S., Gomiero, A., Grøsvik, B.E., Vermaire, J.C., Primpke, S., and Lusher, A. In review. The power of multi-matrix monitoring in the Pan-Arctic region: plastics in water and sediment. Arctic Science. <b>TBD</b>.</li> <li>Meijer, L.J.J., Emmerik, T.v., Ent, R.v.d., Schmidt, C., and Lebreton, L. 2021. More than 1000 rivers account for 80% of global riverine plastic emissions into the ocean. Science Advances. <b>7</b>(18): eaaz5803. doi: doi:10.1126/sciadv.aaz5803.</li> <li>Orr, J.A., Vinebrooke, R.D., Jackson, M.C., Kroeker, K.J., Kordas, R.L., Mantyka-Pringle, C., Van den Brink, P.J., De Laender, F., Stoks, R., Holmstrup, M., Matthaei, C.D., Monk, W.A., Penk, M.R., Leuzinger, S., Schäfer, R.B., and Piggott, J.J. 2020. Towards a unified study of multiple stressors: divisions and common goals across research disciplines. Proceedings of the Royal Society B: Biological Sciences. <b>287</b>(1926): 20200421. doi: doi:10.1098/rspb.2020.0421.</li> <li>PAME. 2019. Desktop Study on Marine Litter including Microplastics in the Arctic. Protection of the Arctic Marine Environment (PAME), Akureyri, Iceland.</li> <li>PAME. 2021. Regional Action Plan on Marine Litter in the Arctic. Protection of the Arctic Marine Environment (PAME), Akureyri, Iceland. 24 p.</li> <li>Pijogge, L., and Liboiron, M. 2021. SuliaKaKatigelluta: Community Monitoring of Plastic Pollution in Nunatsiavut. Canada.</li> <li>Primpke, S., Booth, A.M., Gerdts, G., Gomiero, A., Kögel, T., Lusher, A., Strand, J., Scholz-Böttcher,</li> </ul>

650	identification, quality assurance and control (QA/QC), and data reporting Arctic Science.
651	TBD.
652	Provencher, J.F., Aliani, S., Bergmann, M., Bourdages, M.P.T., Buhl-Mortensen, L., Galgani, F.,
653	Granberg, M., Grøsvik, B.E., Hamilton, B.M., Kögel, T., Larsen, J.R., Lusher, A., Mallory, M.L.,
654	Murphy, P., Peeken, I., Primpke, S., Strand, J., and Vorkamp, K. In reivew. Future
655	monitoring of litter and microplastics in the Arctic – challenges, opportunities and
656	strategies. Arctic Science. <b>TBD</b> .
657	Rigét, F., Bignert, A., Braune, B., Dam, M., Dietz, R., Evans, M., Green, N., Gunnlaugsdóttir, H.,
658	Hoydal, K.S., Kucklick, J., Letcher, R., Muir, D., Schuur, S., Sonne, C., Stern, G., Tomy, G.,
659	Vorkamp, K., and Wilson, S. 2019. Temporal trends of persistent organic pollutants in
660	Arctic marine and freshwater biota. Sci Total Environ. 649: 99-110. doi:
661	10.1016/j.scitotenv.2018.08.268.
662	Rochman, C.M., and Hoellein, T. 2020. The global odyssey of plastic pollution. Science. 368(6496):
663	1184-1185. doi: 10.1126/science.abc4428.
664	Strand, J., and Murphy, P. In review. Examining litter on Arctic shorelines. Arctic Science. TBD.
665	Tekman, M.B., Krumpen, T., and Bergmann, M. 2017. Marine litter on deep Arctic seafloor
666	continues to increase and spreads to the North at the HAUSGARTEN observatory. Deep-
667	Sea Research Part I-Oceanographic Research Papers. <b>120:</b> 88-99. doi:
668	10.1016/j.dsr.2016.12.011.
669	Tirelli, V., Suaria, G., and Lusher, A.L. 2020. Microplastics in Polar Samples. In Handbook of
670	Microplastics in the Environment. Edited by T. Rocha-Santos, M. Costa, and C. Mouneyrac.
671	Springer International Publishing, Cham. pp. 1-42.
672	Underwood, F., and Bertazzon, S. 2020. The Impacts of Climate Change on Health and
673	Development in Canadian Arctic and Sub-arctic Communities in the Twenty-First Century:
674	A Systematic Review. In Extreme Weather Events and Human Health: International Case
675	Studies. Edited by R. Akhtar. Springer International Publishing, Cham. pp. 27-40.
676	Vermaire, J.C., Bourdages, M.P.T., and Lusher, A. In review. Assessing microplastics in Arctic
677	terrestrial soils. Arctic Science. <b>TBD</b> .
678	Wong, F., Hung, H., Dryfhout-Clark, H., Aas, W., Bohlin-Nizzetto, P., Breivik, K., Mastromonaco,
679	M.N., Lundén, E.B., Ólafsdóttir, K., Sigurðsson, Á., Vorkamp, K., Bossi, R., Skov, H., Hakola,
680	H., Barresi, E., Sverko, E., Fellin, P., Li, H., Vlasenko, A., Zapevalov, M., Samsonov, D., and
681	Wilson, S. 2021. Time trends of persistent organic pollutants (POPs) and Chemicals of
682	Emerging Arctic Concern (CEAC) in Arctic air from 25 years of monitoring. Science of The
683	Total Environment. 775: 145109. doi: <u>https://doi.org/10.1016/j.scitotenv.2021.145109</u> .
684	
~~~	
685	

### 686 FIGURES AND TABLES

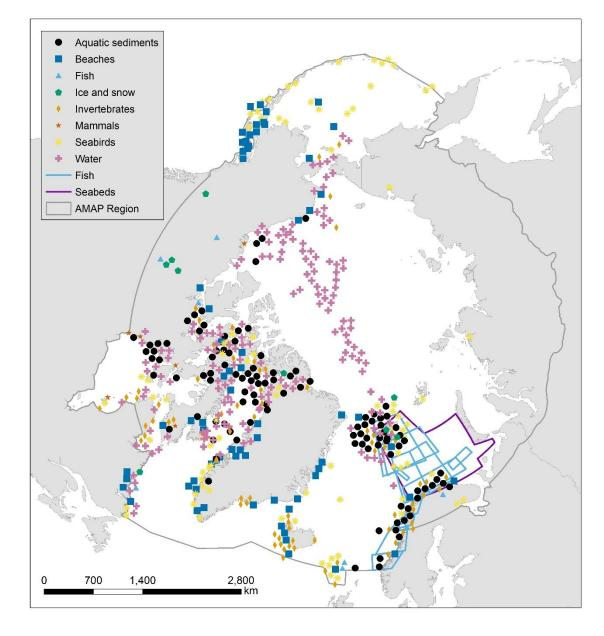
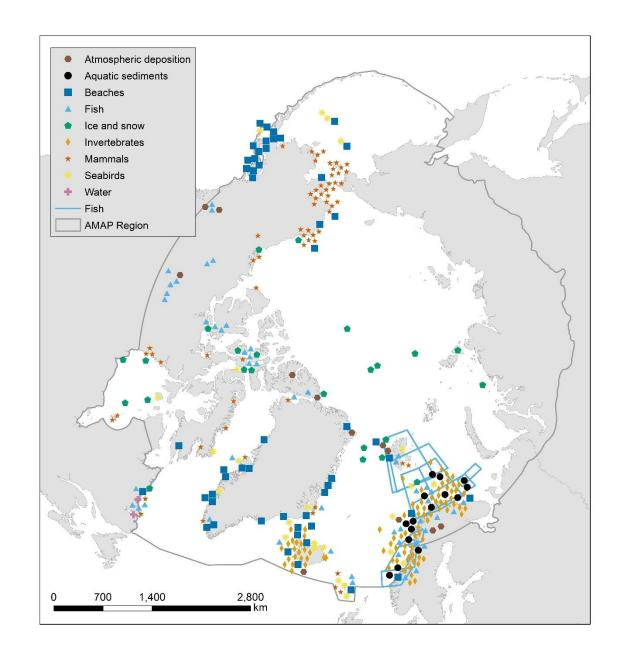


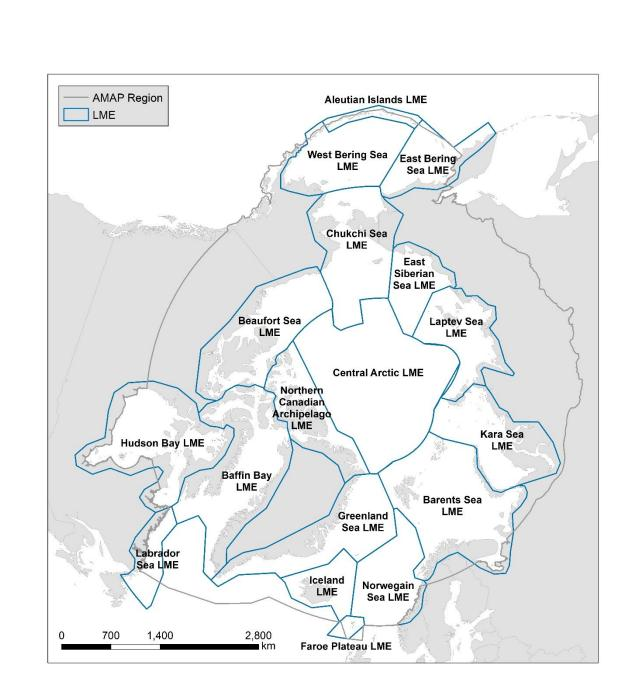
Figure 1. Examples of the types and locations of existing data on litter and microplastics in the AMAP
region. Data are from country submitted reports, as well as the peer-reviewed literature. Points are
jittered to prevent overlap and make the symbols visible to demonstrate the spread of the data. Data
points are from AMAP (2021b). The projection is the North Pole Lambert Azimuthal Equal Area, and the
AMAP border is from https://www.amap.no/work-area/document/868.



693

Figure 2. Locations of current monitoring stations for chemical contaminants (air/atmospheric
deposition, ice and snow, invertebrates, fish, birds, mammals, sediments, and water), litter (via
beaches), and populations (seabirds, fish, and mammals), representing the environmental
compartments of the monitoring plan (AMAP 2021b). Points are jittered to prevent overlap and make
the symbols visible to demonstrate the spread of the data. Data points are from AMAP (2021b). The
projection is the North Pole Lambert Azimuthal Equal Area, and the AMAP border is from
https://www.amap.no/work-area/document/868.

701



702

Figure 3. The Large Marine Ecosystems (LMEs) within the AMAP boundary. It is recommended that the
Priority 1 recommendations for monitoring litter and microplastics are implemented in at least one
location across all the Arctic LMEs where possible. The projection is the North Pole Lambert Azimuthal
Equal Area.

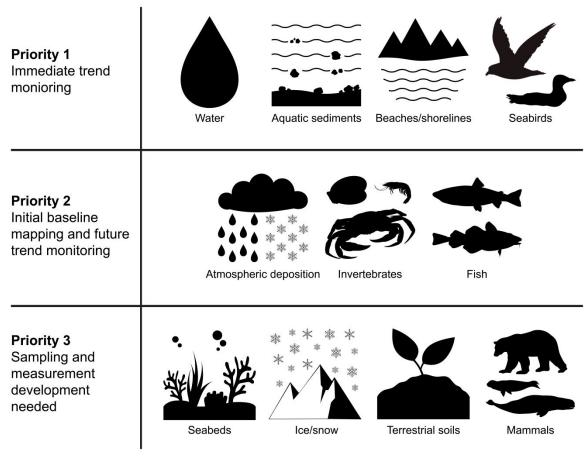


Figure 4. Overview of the environmental compartments recommended for monitoring of litter and

709 microplastics in the Arctic.